

Environmental, Social, Health & Safety and Human Resources

QUARTERLY REPORT October to December 2022 NICARAGUA

CONDOR S.A. & LA INDIA GOLD S.A.

LA INDIA, NICARAGUA, CENTRAL AMERICA

Contenido

I. GLC	DSARY OF ABBREVIATIONS	4
I. EXE	CUTIVE SUMMARY	6
II. INT	RODUCTION	7
III. C	DBJECTIVE	7
IV. II	MPLEMENTATION OF THE ENVIRONMENTAL MANAGEMENT SYSTEM	7
a. ENVIR	CONMENTAL MANAGEMENT	7
b. ADMI	NISTRATION AND PERMISSIONS.	7
1.1.1	Municipal landfill project.	7
1.1.2	Quarterly reports to government institutions.	8
1.1.3	Environmental permit.	8
1.1.4	Special permits.	8
1.1.5	Management of non-hazardous waste.	9
1.2 N	lursery Oro Verde	9
1.3 N	Naintenance of reforestation areas	.10
1.4 F	ences	.11
1.5.1	Social Area	. 11
1.5.2	Geology	. 12
1.5.3	Administration	. 12
1.5.4	Hydrology	. 13
1.5.5	Baseline studies	.14
1.5.5.1	Surface water flow	. 14
4.9.1.2	Groundwater level monitoring	. 15
4.9.1.3	Weather data	.16
4.9.1.4	Systematic Water Quality Monitoring	. 17
4.9.1.5	Acid Rock Drainage kinetic study	. 17
4.9.1.6	India – AGUA FRIA Drinking Water Project	. 19
II. IMPLEM	ENTATION OF THE LA MOJARRA ENVIRONMENTAL MANAGEMENT SYSTEM	. 19
2.1 ADI	MINISTRATION AND PERMISSIONS.	. 19
2.3 Bas	e Line Studies	.20
2.3.1	Monitoring.	.20
2.3.1.1	Surface water flow.	.20
2.3.1.2	Groundwater level monitoring	.20
	MENTATION OF THE ESPINITO MENDOZA CONCESSION ENVIRONMENT	
3.1 ADI	MINISTRATION AND PERMISSIONS.	.21
211	Special parmits	21

	3.2.1	1	Monitoring.	21
	3.2.1	1.1	Surface water flow.	21
	3.2.1	1.2	Groundwater level monitoring.	21
	3.2.1	1.3	Acid Rock Drainage kinetic study (ARD)	22
IV.	IN 23		MENTATION OF CACAO CONCESSION ENVIRONMENTAL MANAGEMENT SYS	TEM
4	.1	ADN	INISTRATION AND PERMISSIONS.	23
4	.2	Mai	ntenance of reforestation areas	23
	٧.	soc	IAL ACTIVITIES	24
A.	STAK	KEHC	LDER ENGAGEMENT IMPLEMENTATION	24
B.	IDEN	ITIFIC	CATION OF VULNERABLE FAMILIES	46
C.	TATI	ANA	AND AMERICA PROJECT	48
D.	ALLI	ANC	ES	50
E.	INFC	RMA	ATION OFFICE	52
	VI.	C	APACITY BUILDING	54

I. GLOSARY OF ABBREVIATIONS

APROSAIC Association of settlers for the economic, social and cultural

development of the village of Santa Cruz de la India and nearby

communities

CAPS Potable Water and Sanitation Committee.

MARENA Ministry of the Environment and Natural Resources

MEM Ministry of Energy and Mines

SILAIS Local system of comprehensive health care

NGO Non-governmental organizations

INIFOM Nicaraguan Institute for Municipal Development

INATEC National Technological Institute

ENATREL National Electricity Transmission Company

UNI University of Engineering

UNAN León National University of León

ESIPSA Professional internal security company S.A.

EIA Environmental Impact Assessment

INAFOR National Forestry Institute

DAEM Explosives and Weapons Directorate

ENACAL Water and Sanitation Company

COPTRAMIN Cooperative of Production and Work of Traditional Artisanal

Miners of La India Community

Condor Gold has developed an internal prevention protocol with our employees, which includes sanitary measurements within the installations and towards the surrounding communities, such as:

- Talks given and written pamphlets on sanitary measurements and COVID-19 prevention were distributed to employees.
- Avoid social gatherings as much as possible and promote social distancing in common areas.
- Use of masks for employees is obligatory in the installations and villages.
- Cleaning outside and inside of vehicles after each use.
- Alcohol spray (small) is distributed for all employees and for desk/computer cleaning.
- Benzalkonium chloride is distributed for all the employees to use in their houses to clean surfaces.
- Disinfectant booth, washing hands, shoe disinfection and thermometers are used at the entrance of the offices.
- Suppliers are met outside the office areas to reduce contact with employees.
- Guidelines for kitchen area and cleaning procedures have been modified and the use of common items has been eliminated.
- Villagers in the social programs and local schools have received talks, as well as sanitary supplies (alcohol, chlorine, etc).

As of November 2020, Condor Gold regained normal activities, all employees working full time, but with sanitary measurements and social distancing and sanitary measurements being implemented to avoid spreading of Covid-19 and ensure the safety and health of its employees and surrounding communities.

I. EXECUTIVE SUMMARY

CONDOR continues to implement its Environmental and Social Management System, which includes Environment, Community, Health and Safety and Human Resources.

In this quarter, environmental work continued to focus on the monitoring of the level of groundwater and surface water, monitoring of climatic parameters, leachate sampling for kinetic study of acid rock drainage, water management, waste management and recycling, maintenance of the nursery "Oro Verde" and maintenance of 8 reforestation areas (6 located in La India and 2 in Real de la Cruz concession. Daily 5-minute talks to environmental workers were carried out, and field staff participated in a workshop on Planting Techniques, taught by the central government through the MEFFCA. Until October the León Zoo was supported as part of the biodiversity program through MARENA.

Other activities included delivery of quarterly environmental reports to the corresponding institutions (MARENA – MEM – Mayors), the renewal of three special permits was obtained from INAFOR for the extraction of firewood for the benefit of the communities in the sectors of La India (Plant Area), Presa de Colas and Tajo Tatiana. Technical and administrative support to the mayor of Santa Rosa del Peñón was concluded within the framework of the efforts to obtain an environmental permit for the landfill site in an area donated by the company, as well as support in tree pruning and cleaning in the school and health center of the community of La India, plus support in operational activities requested by the different areas of the company (Geology, Social, Procurement, Hydrology and Administration).

In December the "Oro Verde" tree nursery contained a total of 6,687 plants, which are irrigated, fertilized and kept free of weeds and pests as part of its maintenance program. Activities in the reforestation areas included cleaning, fertilization, irrigation, and pest control. A total of 920 plants were donated under commitments made with INAFOR, 1,278 plants were transplanted, and 19 trees were replaced in the plant sector within the concession area of La India.

This report is part of Condor Gold's commitment to continuous improvement and monitoring of the implementation of its Environmental and Social Management System (ESMS) in the areas of Environment, Social and Community Relations and Human Resources, ensuring transparency with its stakeholders and relevant stakeholders.

The social area continues to work on maintaining the social license with the communities neighboring the mining project through various relationship programs and various communication actions with stakeholders.

The company's social investment has focused on social programs: Contributions and Donations, addressing issues related *inter alia* to education, health, sports, community mourning; during this period, 57 contributions were delivered to individuals and organizations. Agua Fresca program benefits 460 families from the Santa Cruz de la India village, Agua Fría village and 26 property owners. Seniors program has 85 members; APROSAIC, that works with the communities neighboring the project; Agua es Vida program, which has 135 members; Businesses program, with 52 entrepreneurs; Youth in Action program, which benefits 21 youth; and Happy Childhood, which benefits 40 children.

The company continues to support training and capacity building of its employees, providing financing and scholarships for English courses, and Masters programs.

II. INTRODUCTION

This report is part of Condor Gold's commitment to continuous improvement and monitoring of the implementation of its Environmental and Social Management System (ESMS) in the areas of Environment, Social and Community Relations and Human Resources, ensuring transparency with its shareholders and relevant stakeholders.

III. OBJECTIVE

To inform stakeholders about the implementation of the Environmental and Social Management System in the areas of Environment, Social and Community Relations, and Human Resources during the third quarter of 2022.

IV. <u>IIMPLEMENTATION OF THE ENVIRONMENT</u>AL MANAGEMENT SYSTEM.

LA INDIA CONCESSION

a. ENVIRONMENTAL MANAGEMENT

This technical report contains the main activities carried out by both the hydrological component and the environmental area during the fourth quarter of 2022; these activities are executed according to the obligations of the company relating to the environmental permits acquired according to the corresponding stage (Exploration, construction, and / or production). The activities are designed to generate information before or during each of the mentioned phases and demonstrate the current situation of the different variables involved as a prelude to guarantee healthy practices during the development of the project.

In the context of generating information and reporting it both internally and to the governing institutions of the environmental legal framework at the local level, the information is presented by concession area in accordance with the requirements of current permits and their regulatory framework.

b. ADMINISTRATION AND PERMISSIONS.

1.1.1 Municipal landfill project.

 Completed the technical support to the Municipal Mayor's Office of Santa Rosa del Peñón in the preparation of the Environmental Management Plan and administrative management before MARENA and INAFOR. At the end of the quarter the culmination of the project is in the hands of the municipality of Santa Rosa.

1.1.2 Quarterly reports to government institutions.

- At the end of December, the management of information for the preparation of the quarterly report corresponding to the fourth quarter and the 2022 annual report began, as part of the commitments acquired in concession and environmental permits; scheduled to be delivered to the authorities by the end of January 2023.

1.1.3 Environmental permit.

- 920 plants were donated to INAFOR El Jicaral within the framework of compliance with the delivery of 200,000 plants established in EIA for reforestation.
- MARENA is given 150 pound (68.2 kg) of bird food from the Arlen Siu Zoo as a donation.













Image 3.2.3 a. Delivery of plants to INAFOR El Jicaral and poultry food to MARENA – León

1.1.4 Special permits.

- Coordination of delivery of woody material through the forest regency consultant (LIGSA) and the social area for benefits of the community's people.
- Approved special permits of La India and Tailings Dam sector (TSF) before INAFOR, valid until July 2023.
- Attending the inspection visit of the La India concession by the Ministry of Energy and Mines (MEM) December 19th and 20th.
- Completion of the weekly training in training of environmental workers, in course on planting techniques given by the MEFCA (Government).







Image 3.2.4 a. Attending technical commission visit by MEM, Tajo La India - TSF.







Image 3.2.4 b. Participation in agricultural course (Planting Techniques) taught by MEFFCA.

1.1.5 Management of non-hazardous waste.

- 1,194 pounds of general waste, 672 pounds of organic waste and 522.5 pounds of recyclable material were produced in the camping areas located within the concession.
- The construction of a pit for the management of organic waste for compost continues in the Alfa 6 sector, at the end of the quarter completion is at 50%.







Image 3.2.5 a. Progress in construction of pit for organic waste management - compost.

1.2 Nursery Oro Verde.

- At the end of the quarter, there was an inventory of 6,687 plants, managing a monthly average of 6,113, of these 920 were donated and 19 used for replacement in forest areas.
- During this period, the following maintenance activities were carried out:
 - o Irrigation if conditions require it
 - o Pest control through application of organic chemicals
 - Application of fertilizer
 - Pruning of plants
 - Preparation and mixing of organic soil (rice husks, black earth, and composting)
 - o 1,278 plants were reintegrated or transplanted into new bags.
 - o The concrete floor of the environmental warehouse was rehabilitated. (60 m2)









Image 3.3.a Activities in the Nursery

1.3 Maintenance of reforestation areas.

- Currently in the concession area of La India, there are six legal agreements for the implementation of forest areas, these are distributed within the 6,771ha concession, in addition to the plant construction area.
- During this month, the following activities were carried out:
 - o Manual weed cleaning.
 - Mechanized weed cleaning (use of strimmer)
 - o Burning weeds with chemical
 - Making holes and planting 19 plants
 - o Application of fertilizers.
 - o Irrigation during the month of December

















Image 3.4.a Maintenance and reforestation activities

1.4 Fences

- In this quarter only minor repairs were scheduled: repair of 4 access gates and maintenance to 100 m of fence.





Image 3.5.a Maintenance and repair of fences on properties

1.5 Support to other areas of the company

1.5.1 Social Area

- Support in the weekly delivery of water to communities.









- Pruning of trees in La India school and Health Center.









1.5.2 Geology

- Cleaning of access roads in La India and La Mestiza area







1.5.3 Administration.

- Weed cleaning and tree pruning, viewpoint 1 and 2.
- Cleaning and rehabilitation of roads in viewpoint area.
- Weed cleaning and tree pruning in Alpha 6 camp.
- Cleaning, construction, and improvement work in warehouse areas in Alpha 6.

















1.5.4 Hydrology

- Piezometry.
- Cleaning of ARD and Weather Station areas.





c. ENVIRONMENTAL MONITORING

1.5.5 Baseline studies

Condor Gold continues conducting groundwater level and surface water flow monitoring, as well as gathering weather data from its digital weather station and three rain gauges (La India, Agua Fría and La Mestiza locations).

1.5.5.1 Surface water flow

The monitoring of surface water levels continues in 6 different sites within the concession areas of the project, 5 located in the La India sector and 1 in the Americas sector.

- For this quarter continuous flow is recorded at the exit of the San Lucas tunnel located in the Ocotillo sector, the flow has been maintained permanently showing instantaneous peaks according to the behavior of precipitation.
- According to the registered data, the last quarter of 2022 shows the flows in the range of 33 to 78 lps, obtaining an average value of 50.02 lps however, given that during this period of transition from the rainy season to the dry summer season the trend shows that the flow begins its descent towards common values during the dry season, The average value increased by 18.81 lps compared to the previous quarter from 31.2 to 50.02 lps.
- Due to the decrease in rainfall in November and December, the average monthly value decreased 1.4 lps compared to the previous month, this trend will continue downward given the change of weather season in the country and the effect in the project area.

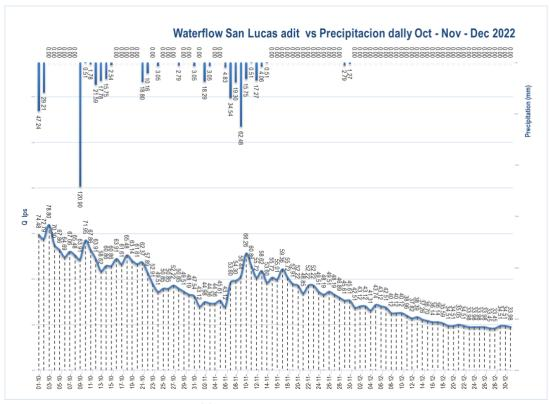


Figure 3.6.1.1 a. Behavior of flows vs precipitation in San Lucas Tunnel - Ocotillo.

- In the same context as the San Lucas tunnel, the behavior of flows in the La Simona dam (weir) shows the same trends - the variation of flows at the level of permanent

and instantaneous, in the case of peak or maximum instantaneous flows, the maximum value of 1,635 lps was registered in November, establishing maximum values in the range of 200 to 1635 lps. With respect to permanent flows, the average was established at 5.33 lps with a fluctuation range between 0.65 and 88.9 lps. Given the change of climatic season the tendency is to decrease having a minimum flow at the end of December of 0.65 lps, waiting for its disappearance in the month of January 2023 since this river is ephemeral.

- For both sites the accumulated precipitation recorded during the last quarter of the year is 479.8 mm, 40% less than the record of the previous quarter (807.57mm)

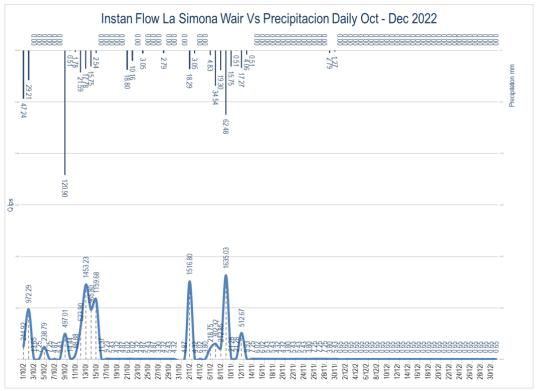


Figure 3.6.1.1 a. Behavior of flows vs precipitation La Simona weir.

4.9.1.2 Groundwater level monitoring

LIGSA conducts weekly continuous monitoring of groundwater levels in 24 wells/piezometers distributed within the La India concession area.

- According to the geomorphological characteristics of the project area and the rainfall conditions during this period (October November) the variation of static water levels in the current network for deep wells (50 302 m) fluctuates between 3 and 98 m, with average values in the range of 43.7 m, with a range between 7 34 m.
- With respect to the intermediate depth wells (10-49 m) the level values fluctuated between 0.9 and 14.04 m, with an average value of 5.96 with a differential between 0.1 1.4 m.
- Regarding the water level in the excavated wells, the values were established between 0.18 0.48 m, having an average value of 0.3 m.

	Aguas profi	undas / Deep	Aguas de p	orofundidad	Aguas de flujo subsuperficial /		
	•	(50 m ≤)	intermedia /	Intermediate	Subsurface flow water (≤ 10 m		
	water	(50 m ≤)	depth Wate	rs (10 - 50 m))		
La India	W Level (m)	W Colum (m)	W Level (m)	W Colum (m)	W Level (m)	W Colum (m)	
Average	43.77	109.73	5.96	10.29	0.30	5.35	
Max	98.41	246.84	14.04	14.88	0.48	8.60	
Min	2.97 47.03		0.92	4.92	0.18	1.03	

Table 4.9.1.2. Behavior of static levels and groundwater columns in La India concession.

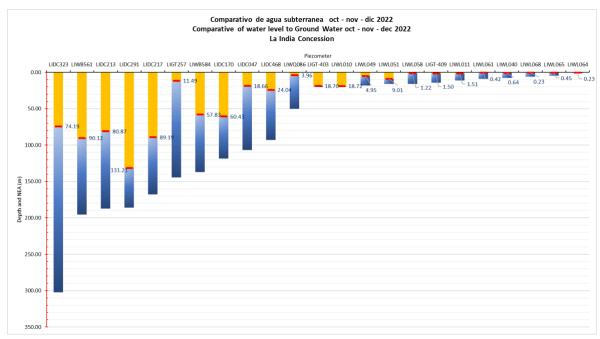


Figure 4.9.1.2. Behavior of groundwater levels in La India concession.

4.9.1.3 Weather data

LIGSA carries out permanent monitoring of climate variables in 5 weather stations, four of them conventional and one digital, the values in the third quarter correspond to the rainy season in the country. The following is the information in the records.

- The digital station was temporarily out of service due to damage in data decoding components due to a storm in August. In September the process of acquisition of parts and tests with the supplier began, however, the main sensor presented failures.
- The process of repairing or purchasing this equipment has begun and the station is expected to be re-established in the first quarter of 2023.

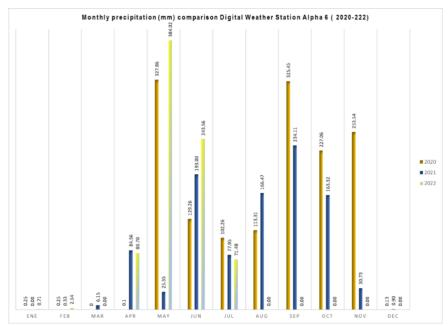


Figure 4.9.1.3 a. Historical data of the Digital Station CONDOR S.A -2020 - 2022

For this quarter the data recorded by the conventional stations are as follows:

	October	November	December
La India (mm)	295.15	184.66	0
Agua Fria (mm)	271.78	48.28	0
La Mestiza (mm)	272.03	304.6	0

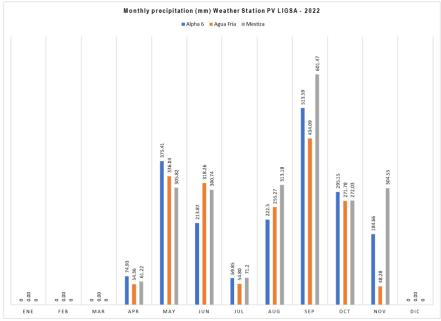


Figure 4.9.1.3 b. Comparative data from Conventional Stations – 2022

4.9.1.4 *Systematic Water Quality Monitoring* Activity not scheduled for this quarter.

4.9.1.5 Acid Rock Drainage kinetic study

LIGSA carries out weekly inspections of the leachate volumes for each reactor arranged in its study area.

- In each reactor, physical parameters of leachate water quality are measured.
- The collection of leachate samples corresponding to effluent accumulated up to December 2022 was carried out, they are preserved under refrigeration for future shipment for laboratory analysis in 2023.




Image 4.9.1.5 a. measurement of physical water quality, collection, and storage of leachate volume.

Reactor /Barrel	N° Week of year	Rainfall acumulated (mm)	Temp (°c)	Hd	EC (uS/cm)	ORP (mV)	Sal (ppm)	TDS (mg/l)	Water level in barrel (cm)	Volume of Barrel Ieachate (L)	Observations	
Blank			23.8	7.3	16.2	118.0	16.3	12.1	75.0	160.7	Third sampling 01/05/23 clearwater 8:30 am	
TA - S1			24.3	7.9	96.4	109.2	49.8	68.5	68.0	200.0	Third sampling 01/05/23 light yellow 9:30 am	
TA - S2	52	1215	24.7	7.8	123.2	105.1	62.0	87.4	68.0	200.0	Third sampling 01/05/23 light brown 9:45 am	
TI - S1			24.5	7.7	65.9	106.2	36.6	46.8	78.0	167.1	Third sampling 01/05/23 clear water 10:00 am	
TI - S2			24.8	7.5	131.3	108.7	66.6	93.2	78.0	167.1	Third sampling 01/05/23 clear water 10:15 am	

Table 4.9.1.5 a. Physical water quality and leachate volume for La India concession cores.

For the present quarter the temperature in each reactor was established in the range of 21 to 34 °C, with an average value of 28.46 °C, these values relate to the leachate process during the weathering of the minerals that may occur in the samples contained in each reactor and whose values are obtained by process of analysis of quality of leached water in laboratory, The following graph shows the temperature behavior for each reactor.




Figure 4.9.1.5 a - c: Behaviour of t°C within each reactor, fourth quarter 2022

4.9.1.6 La India – AGUA FRIA Drinking Water Project

With respect to the drinking water project for India and Agua Fría, the Social Investment and Emergency Fund (FISE – government institution) concluded the feasibility phase by expanding to two more communities being Monte Verde and La Winston Castillo for an estimated cost of U\$ 4.9 M, which includes water and sanitation for a life span of 20 years with a population projection of 4,112 people. The project is currently in the hands of the central government to define its implementation strategy. The search for funds and approval can take about 1 year.

LIGSA has complied information and technical and social advice requested by the institutions during the development of prefeasibility and feasibility studies.

II. IMPLEMENTATION OF THE LA MOJARRA ENVIRONMENTAL MANAGEMENT SYSTEM

2.1 ADMINISTRATION AND PERMISSIONS.

Nothing to report.

2.2 ENVIRONMENTAL MONITORING

2.3 Base Line Studies

2.3.1 Monitoring.

2.3.1.1 Surface water flow.

- Not applicable

2.3.1.2 Groundwater level monitoring

LIGSA performs weekly continuous monitoring of groundwater levels in 16 wells/piezometers distributed within its main concession areas.

- According to the geomorphological characteristics of the project area and the rainfall conditions during this period (October - November) the variation of static water levels in the current network for wells of intermediate depth (10 – 49 m) the values of levels fluctuated between 0.59 and 21.7 m, with an average value of 7.74 m.
- Regarding the water level in the excavated wells, the values of variation were established at 0.2m for both the minimum and maximum range, as well as for the average value.

	Aguas pro	ofundas / er (50 m ≤)	intermedia /	orofundidad Intermediate ors (10 - 50 m)	Aguas de flujo subsuperficial / Subsurface flow water (≤ 10 m)		
La Mojarra			W Level (m)	W Colum (m)	W Level (m) W Colum (m)		
Average			7.74	22.09	0.20	5.18	
Max			21.72	38.64	0.20	7.60	
Min			0.59	8.33	0.20 2.76		

Table 4.2.2.1 a. Behavior of static groundwater levels in La Mojarra concession.

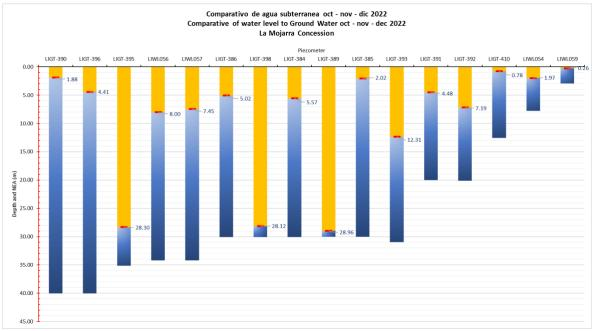


Figure 4.2.2.1 a. Behavior of groundwater levels in La Mojarra concession.

III. IMPLEMENTATION OF THE ESPINITO MENDOZA **CONCESSION ENVIRONMENTAL**MANAGEMENT SYSTEM

3.1 ADMINISTRATION AND PERMISSIONS.

3.1.1 Special permits.

- Coordination of delivery of woody material through the forest regency consultant (LIGSA) and the social area
- Tatiana's special permits approved before INAFOR, valid until June 2023.
- Attendance at inspection visit to the La India concession by the Ministry of Energy and Mines (MEM) December 19 and 20.







Image 5.1.1 a. Attendance at technical commission visit by MEM to Tajo Tatiana - EM.

3.2 Base Line Studies

3.2.1 Monitoring.

3.2.1.1 Surface water flow.

Not applicable

3.2.1.2 Groundwater level monitoring.

LIGSA performs weekly continuous monitoring of groundwater levels in 16 wells/piezometers distributed within its main concession areas.

- According to the geomorphological characteristics of the project area and the rainfall conditions during this period (October - November) the variation of static water levels in the current network for wells of depth water (80-132 m) the values of levels fluctuated between 9 and 36 m, with an average value of 24.8 m.

	•	undas / Deep (50 m ≤)	Aguas de profundidad intermedia / Intermediate depth Waters (10 - 50 m)	Aguas de flujo subsuperficial / Subsurface flow water (≤ 10 m)
E mendoza	W Level (m)	W Colum (m)		
Average	24.84	77.44		
Max	36.33	98.52		
Min	9.74	54.42		

Table 5.2.1.2 a. Behavior of static groundwater levels in concession E Mendoza.

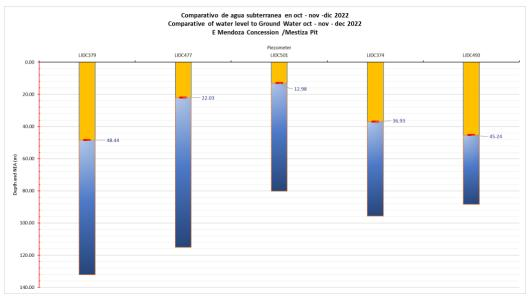


Figure 5.2.1.2 a. Behavior of groundwater levels in Espinito Mendoza concession.

3.2.1.3 Acid Rock Drainage kinetic study (ARD)

LIGSA carries out weekly inspections of the leachate volumes for each reactor arranged in its study area.

- In each reactor, physical parameters of leachate water quality are measured.
- The collection of leachate samples corresponding to effluent accumulated to December was carried out, they are stored under refrigeration for future shipment for laboratory analysis in 2023.
- Values and behavior of temperature for each reactor in equal to conditions described for the reactor of La India concession.

Reactor /Barrel	N° Week of year	Rainfall acumulated (mm)	Temp (°c)	Нф	EC (uS/cm)	ORP (mV)	Sal (ppm)	TDS (mg/l)	Water level in barrel (cm)	Volume of Barrel leachate (L)	Observations
Blank			23.8	7.3	16.2	118.0	16.3	12.1	75.0	160.7	Third sampling 01/05/23 clearwater 8:30 am
TA - S1			24.3	7.9	96.4	109.2	49.8	68.5	68.0	200.0	Third sampling 01/05/23 light yellow 9:30 am
TA - S2	52	1215	24.7	7.8	123.2	105.1	62.0	87.4	68.0	200.0	Third sampling 01/05/23 light brown 9:45 am
TI - S1			24.5	7.7	65.9	106.2	36.6	46.8	78.0	167.1	Third sampling 01/05/23 clear water 10:00 am
TI - S2			24.8	7.5	131.3	108.7	66.6	93.2	78.0	167.1	Third sampling 01/05/23 clear water 10:15 am

Table 5.2.1.3 a. Physical quality of water and volume of leachate - Espinito Mendoza core.

IV. IMPLEMENTATION OF CACAO **CONCESSION ENVIRONMENTAL MANAGEMENT SYSTEM**

4.1 ADMINISTRATION AND PERMISSIONS.

Nothing to report.

4.2 Maintenance of reforestation areas.

- The reforestation activities of the Real de La Cruz/Cacao concession are carried out within the Cacao Concession to comply with the environmental exploration permit requirement of said concession.
- There are currently two legal agreements for the implementation of forest areas, these are distributed within the concession and total 2,501 Ha (map in annex); During this month, the following activities were carried out:
 - Manual weed cleaning.
 - Mechanized weed cleaning (use of strimmer)
 - o Burning weeds with chemicals
 - o Making holes and planting 109 plants
 - o Application of fertilizers.
 - o Irrigation if conditions require it.









Image 6. 2.a. Reforestation activities concession Cacao sector Soledad de la Cruz

4.3 ENVIRONMENTAL MONITORING

Not Applicable

V. SOCIAL ACTIVITIES

A. STAKEHOLDER ENGAGEMENT IMPLEMENTATION

Meetings with local stakeholders.

During this quarter, the company held more than 120 meetings with the leaders of the social programs to coordinate the activities carried out with the members of the programs and the community in general.

Main topics addressed were:

- Water program
- Senior program
- Social contributions
- Business program
- APROSAIC
- Artisanal mining
- Youth in action
- Happy childhood

Communication campaign.

During this quarter the company participated in the assemblies of the Drinking Water Project for La India and Agua Fria, in addition to motivating families to continue drinking quality water through the Agua Fresca program that brings water to their homes.

The company provided statements to the media given the news of the sale of the company that caused controversy nationwide.

COMMUNITY RELATIONS PLAN IMPLEMENTATION.

La India Gold developed a social investment plan oriented to generate conditions to promote better community relations in the areas of direct and indirect area of influence of the project, with a focal on water, communication, support for small mining, among other contributions and programs.

During the quarter, the investment was **US \$ 42,428.14** in the following items:

	SOCIAL INVESTMENT										
N°	Area	Octuber	November	December	Total						
1	Communication	\$ 6,032.88	\$ 5,940.88	\$ 7,525.53	\$ 19,499.29						
2	Water	\$ 1,961.82	\$ 2,566.08	\$ 1,393.03	\$ 5,920.93						
3	Artisanal Mining	\$ 797.51	\$ 755.07	\$ 1,344.03	\$ 2,896.61						
4	APROSAIC	\$ 930.66	\$ 1,953.34	\$ 2,400.47	\$ 5,284.47						
5	Elderly	\$ 1,304.36	\$ 1,059.26	\$ 965.76	\$ 3,329.38						
6	Small business	\$ 357.15	\$ 357.15	\$ 357.15	\$ 1,071.45						
7	Others	\$1,610.19	\$ 1,239.15	\$ 1,464.90	\$ 4,314.24						
8	Tatiana and America social license	\$ -	\$ 111.77		\$ 111.77						
	Total	\$ 12,994.57	\$ 13,982.70	\$ 15,450.87	\$ 42,428.14						

Table #1. Social investment IV quarter 2022

Contributions and Donations Program.

During the months of April to June, the delivery of contributions was distributed as follows: transportation (3), contributions to churches (13), other contributions (27), education (3), and community mourning (2).

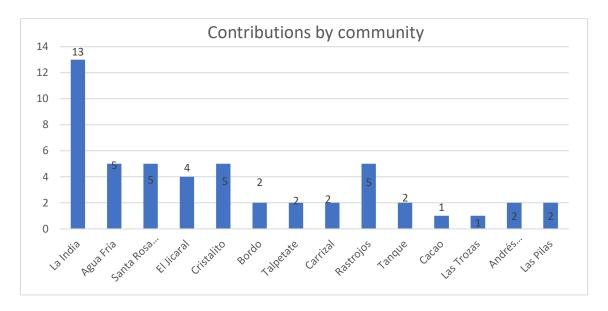
Individuals and institutions have been indirectly benefited, representing a broad reach of the program in the communities.

Item	Activity	Beneficiaries Direct	Communities	Month
Other	Delivery of a pre-owned fan	1	El Bordo	October
contributions	Delivery of a pre-owned fumigation pump.	1	Los Rastrojos	October
	Tent loan to relatives of the deceased.	1	Los Rastrojos	October
	Contribution for the ellaboration of special legal power to an individual	1	Mina la India	October
	Authorization for grazing cattle to applicant on property belonging to the company.	1	Talpetate	October
	Authorization for grazing cattle to applicant on property belonging to the company.	1	Talpetate	October
	Delivery of basic food products to support elderly patients.	1	Mina la India	October
	Delivery of 5 Tin sheets for the repair of home	1	El Carrizal	October
	Delivery of a pre-owned wardrobe to applicant	1	Las Trozas	October
	Delivery of a pre-owned wardrobe to applicant	1	Mina la India	October
	Delivery of a pushchair for children with disability.	1	El Cristalito	October
	Delivery of first aid kit to Firefighters.	1	Santa Rosa del Peñón	October

Health	Delivery of medicines	1	Mina la India	October
Education	Delivery of 6 school packages to preschool children.	1	El Cacao	October
Community Mourning	Delivery of ornament to relatives of deceased.	1	El Cristalito	October
Transport	Transfer of patients from La Trinidad hospital to Los Rastrojos.	1	Los Rastrojos	October
Support for Churches	Delivery of economic contribution to Catholic Church to develop projects and activities.	1	El Jicaral	October
	Delivery of economic contribution to Catholic Church to develop projects and activities.	1	Santa Rosa del Peñón	October
	Delivery of economic contribution to Catholic Church to develop projects and activities.	1	Mina la India	October
Other contributions	Loan of tent to Mayor's Office of Jicaral for assembly.	1	El Jicaral	November
	Delivery of 1 mattress cover, 1 pillow, 1 sheet, 1 used cover for elderly.	1	Agua Fría	November
	Loan and transfer of tent to relatives of deceased.	1	Los Rastrojos	November
	Delivery of 2 bath towels and 2 used towels to elderly.	1	El Cristalito	November
	Contribution of authorization for grazing cattle to applicant on property belonging to the company.	1	Agua Fría	November
	Contribution of authorization for grazing cattle to applicant on property belonging to the company.	1	Agua Fría	November
	Delivery of contribution of 1 mattress cover, 1 sheet and 2 used hand towels.	1	El Bordo.	November
	Delivery of contribution of 2 mattress covers and 2 used sheets to the elderly.	1	Mina la India	November
	Delivery of contribution of 20 used tires for the applicant.	1	Andrés Reyes	November
	Delivery of support of 1 mattress cover, 1 sheet, 1 pillow with its used cover to the elderly.	1	Mina la India	November
Education	Support with projector loan to students of the Gonzalo García Vallejos School for presentation of final work.	1	Mina la India	November
Transport	Transportation support for the transfer of discharged patients from La Trinidad hospital to the Los Rastrojos community.	1	Los Rastrojos	November
Support for Churches	Delivery of economic contribution Catholic Church for the development of projects and activities.	1	El Jicaral	November
	Delivery of 100 candles to relatives for their faithful deceased.	1	Mina la India	November
	Support with loan of 2 tents, transfer of chairs, audio, power plant and fuel.	1	Mina la India	November

	Delivery of economic contribution Catholic Church for the development of projects and activities.	1	Santa Rosa del Peñón	November
	Delivery of economic contribution Catholic Church for the development of projects and activities.	1	Mina la India	November
Other contributions	Delivery of 25 wooden poles to El Arboretum nursery.	1	El Cristalito	December
	Delivery of 2 tires to Police.	1	Santa Rosa del Peñón	December
	Loan of 2 tents for catholic activity	1	Las Pilas	December
	Access for cattle grazing in the area belonging to the company.	1	Agua Fría	December
	Access for cattle grazing in the area belonging to the company.	1	Agua Fría	December
Bless you	Delivery of 4 baskets with food products to personnel of the health post.	1	Mina La India	December
Education	Loan of 1 tent to school	1	El Tanque	December
Community Mourning	Delivery of basic food products to relatives of deceased.	1	Andrés Reyes	December
Transport	Emergency transfer to student of the Gonzalo García School to the health center of El Jicaral.	1	El Carrizal	December
Support for Churches	Delivery of economic contribution to El Jicaral church.	1	El Jicaral	December
	Delivery of economic contribution to Santa Rosa del Peñón church.	1	Santa Rosa del Peñón	December
	Delivery of economic contribution to Santa Rosa del Peñón church.	1	Mina La India	December
	Delivery of basket with food products to Catholic church for raffle with the aim of raising funds for patron saint festivities.	1	El Cristalito	December
	Delivery of basket with food products to Catholic church for raffle for raising funds for patron saint festivities.	1	El Tanque	December

The contributions and donations delivered in various communities are set out below:



Delivery of notices of non-approval.

For this quarter, we delivered 02 letters of denial of contributions and donations, the reasons for denial are: the requests made are outside the policy of the program and lack of budget.

Photo Summary:



Figure 2: Donation of zinc sheets.



Figure 1: Delivery of first aid supplies to firefighters.



Figure 3: Pushchair to person with disabilities.



Figure 4: Delivery of medicines to applicants.



Figure 5: Accompaniment to relatives of the deceased.



Figure 6: Delivery of basic products to MINSA personnel.

Fresh Water Program in the Santa Cruz de La India community

Condor Gold continues to benefit the families of Mina la India and Agua Fria through the Agua Fresca program, guaranteeing drinking water for 441 families. In 362 households they receive the benefit, representing 441 families, 79 multi-household families and 5 institutions.

The program continues to provide the benefit to 112 households with vulnerable family members (seniors, people with disabilities).

Activities within the water program:

- Delivery of two bottles weekly to 441 families.
- 5 institutions received the weekly water bottle (educational centers, health post, churches).
- The beneficiaries received a message about the importance of the Agua Fresca program for the health of families.
- Recreational activity with students from the Agua Fria school.

- Participation in promotion of preschool and secondary school in Agua Fría, delivery of the contribution roofed of platform to the community.
- Participation in annual assembly to publicize the actions and impacts obtained in the beneficiary communities.
- Receipt of application letters for admission to the program.

Delivery of bottles of water for consumption quarter from October to December 2022.

Month	Total, bottles
October	2,230
November	2,693
December	1,697
Total	6,620

Number of families benefited, Agua Fresca Program.

Community	Beneficiaries
Mina la India	274
Agua Fria	167
Total	441

Number of families with vulnerable people who receive the benefit.

Community	Vulnerable
Mina la India	80
Agua Fria	32
Total	112

Delivery of bottles by Community.

Month	Free	Subsidized	Total
Agua Fria	1,933	839	2,772
Mina La India	2,986	832	3,818
Total	4,919	1,671	6,590

WATER TREATMENT PLANT.

In the October-December quarter, the following activities were carried out:

- ✓ Water production on a weekly basis.
- ✓ Visit of the mixed commission to the water plant. Cleaning in the plant areas.
- ✓ Water quality sampling to send to laboratory.
- ✓ Participation in annual assembly to share with community leaders, social technicians and Condor management the results of the work carried out in 2022.

Month	Total
October	2,685
November	3,099
December	1,815
Total	7,599

Delivery of bottles.

Delivery to the Agua Fresca program in Mina la India.	
Delivery to the program Agua Fresca in Agua Fría.	
Delivery of bottles to camp.	
Delivery of bottles to the procurement area.	
Total, bottles from the plant.	7,447

Photo summary:



Relationship visits to beneficiaries.



Talk about the importance of water consumption to students of the Agua Fria school.



Delivery of bottles in Agua Fría.







Delivery of bottles in Mina la India.



Attention to visit to the plant. Water treatment



Laboratory sampling.



Water production.

Program - Water is Life

The Agua es Vida program was started in 2017, led by a board of directors elected in a community assembly with the aim of contributing through management and actions to address problems in water, health and education in Mina la India. It is a management program that seeks the relationship with institutions through the model of shared responsibility, achieves the involvement and contribution of actors and the community in the different efforts carried out, positively impacting the life and environment of people.

The activities with the beneficiaries of the program were:

Activity	Participants	Results	Date	
Relationship and outreach visits.	Board.	Dissemination of donation of equipment at the health post and the importance of planting and use of medicinal plants in homes, visit to 101 households in Mina la India:	October	
Waste collection.	Board.	63 pounds of plastic bottles collected.		
Participation of the board of MINSA and board The board of directors received important		The board of directors received important		
directors in a talk given by of directors. MINSA.		information about mosquito breeding site control.		
Presentation of the project	Board	Representative of the board of directors of Condor		
cleaning and recycling in		knew the positive impact that the project has		
community to visitor.		achieved in the community, educating the		
		population about the casification of waste.		

Talk on waste classification.	32 students.	Talk given to students of the Gonzalo García Vallejos school on the subject: correct management of garbage.	
Cleaning in bottle collection area.	Board.	3 jumbo bags of plastic bottles stored and sorted.	
Cleaning day in 5 sectors of Mina la India.	42 participants.	Cleaning carried out in 5 sectors by students, Condor social technicians, members of boards of directors and representatives of MINSA were involved.	
House to house visits to people of Mina la India.	Visits to 105 families.	Invitation to the population to participate in the concertation assembly of the drinking water project.	
Participation and support in the third assembly of the drinking water project.	253 people.	Participation of the population of Mina la India, Agua Fría, Winston and Monte Grande, assistance of 253 people who knew the project in detail.	
Support to MINSA Santa Rosa in day of attention with specialists:	265 people.	285 visits to residents of communities: El Tanque, Mina la India, Nance Dulce and Agua Fría.	
Visits to homes in Mina la India	22 visits	Homes visited in Mina la India to share the importance of running bottles.	November
Visit of the Ministry from Family Economics to small vertical gardens of medicinal plants.	11 visits.	MEFCCA learned about the initiative of the program The Aga is Life. He provided recommendations for the correct management of plants and shared with them the importance of making use of medicinal plants as an alternative to heal diseases.	
Support and participation in conversation about natural medicine.	5 participants.	Board of Directors received important information about herbal medicines.	
Walk to promote environmental care in Mina la India, "For my family and my community, I recycle".	212 participants.	Sensitization to students and population about the correct management of waste. Participation and support of Condor S.A and municipal authorities of Santa Rosa del Peñón: Mayor's Office, Police, MINSA, ENACAL and Condor S.A. Witness of students and teachers of the Gonzalo García Vallejos school and residents of the community.	
Visits to homes in Mina la India	23 visits.	Relationship with inhabitants of Mina la India.	
Waste collection in Mina la India.	Board.	49 pounds of plastic bottles collected.	
Clean and tidy in the bottle collection area.	Board	Bottle storage space, clean and tidy.	
Visit to institutions in Santa Rosa del Peñón: Mayor's Office, MINSA, ENACAL.	Board.	The program thanked the contribution that the institutions provided to the initiatives of the program, these Institutions congratulated the program for the initiatives it carries out, raising awareness of the correct management of waste.	
House-to-house visits to program members.	135 homes visited.	The board of directors shared with the members of the program a summary of actions carried out and the impacts achieved during the year 2022.	December

The board of directors shared with community Participation in annual Boards of social leaders, social team and management of Condor assembly. programs. summary of the actions carried out and the impacts achieved during the year 2022.

Photo Summary:



Visits of relationship and dissemination of actions



Cleaning day in Mina la India.





Condor Board Representative knows about the Cleaning and Recycling in Community project.



Participation and support in the assembly of the drinking water project.



Talk to students of the Gonzalo García Vallejos school



Support to MINSA in day of attention with specialists.





small vertical gardens of medicinal plants.





Walk for the environment in Mina la India, "For my family and my community, I recycle".

On December 27th, 2022, the business program celebrated 5 years of being formed. This program began with the purpose of supporting the development, advancement, and growth of local businesses in Santa Cruz de la India.

The year closes with 52 active members who participated in all the activities that took place throughout the year.

For 2022, the strands of work followed a relationship strategy in order to maintain rapprochement with business owners and get them involved in activities which benefit the local economy.

As part of the program, there are self-sustainable projects that have strengthened the community's economy: Community Bank, Community Savings Program and Community Room Rental Project.

Project Name	Project Description	Total, Individuals Benefited			Month
		Total	F	M	_
	Visit to members of the program, to explain in detail the vision and objective of the program.	52	49	3	October
	Merchant's Day Celebration	20	18	2	October
	Biweekly deposit of the community savings program.	9	8	1	October
SANTA CRUZ DE LA INDIA LOCAL BUSINESS	Disbursement of 4 loans to members of the Banco Comunal project.	4	4		October
STRENGTHENING PROGRAM	Biweekly deposit of the community savings program.	10	8	2	November
	Verification of expiration of savings cards.	12	9	3	November
	Disbursement of 6 loans to members of the Banco Comunal project.	6	4	2	November
	Biweekly deposit of the community savings program.	4	3	1	December
	Disbursement of 10 loans to members of the Banco Comunal project.	10	8	2	December
	Visits to members of the business program as part of the year-end, to report on the activities carried out during the year.	52	48	4	December
	Participation in the Annual Meeting to publicize the main activities carried out in the program during the year 2022.	2	2		December

Photo Summary:





Figure 7: Merchant Day Celebration



Figure 8: Communal Bank Meeting



Figure 9: Annual meeting with leaders of boards of directors of social programs.

Youth in Action Program.

Condor Gold maintains a relationship with the members of the program, through recreational and informative activities carried out in the community of Mina La India, therefore, in the months of October, November and December these activities have been directed in 2 fundamental axes; Healthy recreation and young people protagonists of change, which have generated positive impacts on the parents of young people and population.

To carry out the different activities, meetings were held in coordination with the mining project, which allowed the constant participation of young people.

Axis	Activity	Participation	Results	Month
Healthy recreation	Realization of men's soccer game.	50	Participation of 50 young people from Los Rastrojos and Mina La India. Achieving the assistance of 5 teams.	9/10/2022
	Realization of meetings to carry out learning dynamics.	16	 Group dynamics that teach: Work as a team. Mental exercise. Learn techniques to play volleyball. 	07/10/2022
	Youth tour to Rio Viejo, Matagalpa with young members of the program.	18	 Visit to tourist sites located in the area surrounding the project. The interaction between members of the program and mining project. Promote respect for nature, with educational actions no to clearing, 	17/11/2022

			deposit garbage in its place, not to hunt animals.	
	4 young people participated in a walk with the aim of promoting the care of the environment carried out in the community of Mina La India.	4	Young people sensitized in the care and protection of the environment.	18/11/2022
Young people as protagonists of change	Visit to 14 parents of the young members of the program.	14	Parents of families informed of the activities carried out by their children in the 3rd quarter of the year. Parents are grateful for the support provided to young people.	19 and 20/10/2022
	Participation of 4 young people in Workshop on prevention against diseases caused by mosquito taught by MINSA El Jicaral.	6	Young people learn fumigation techniques and benefits of proper elimination of mosquito breeding sites. Young people sensitized about the prevention of epidemiological diseases caused by the mosquito.	11/10/2022
	Participation of 2 young people in celebration of the day of the elderly.	2	Young people know the importance of older adult involvement in social activities. It generates respect for the elderly.	13/10/2022
	Visit to 4 parents, with the aim of maintaining the relationship between the company and members of the program.	4	Parents are grateful for the support provided to young people.	04/11/2022
	Carrying out activities with young people through meetings.	16	 Evaluation of activities carried out; the impacts generated by each activity during the quarter from July to September. Strengthen volleyball techniques. The importance of teamwork, through dynamics. 	07/11/2022
	14 parents authorize the realization of youth tour in conjunction with members of the project as part of recreational actions.	14	Parents show security and confidence in the mining project.	16/11/2022
	Support in repair of paint in community court.	4	Better conditions in recreational sites for youth in the community. Gratitude of the population to young people.	02/12/2022
	Visit to 14 parents, with the aim of publicizing the activities carried out during the year by the mining project and young people.	14	Parents informed of the activities carried out.	12/12/2022

Realization of plan of activities month of December.	10	Recognition of impact activities carried out during the year. Population recognizes the effort of young people to carry out the activities.	09/12/2022
Young people participated in volleyball tournament with members of the Happy Childhood program, applying volleyball techniques learned during the meetings between the mining projects.	16	Happiness reflected in young people. Population supports the recreational activities of young people.	06/12/2022



Figure 10: Men's Soccer Lightning League.

Figure 11: Meeting with young members of the program.

Figure 12: Tour to the Rio Viejo de Matagalpa basin.

Happy Childhood Program.

The Happy Childhood program is a space that Condor Gold has created for the well-being of the children of Santa Cruz de la India, the program opened in November 2019, working with three axes: Healthy Recreation, Personal Development in values and relationship with the family and currently has 42 children members between the ages of 09 and 14 years.

This quarter the 3 axes of the program were progresses with various recreational, educational and family relationship activities.

The activities carried out are presented below:

Date	Activities	Participants	Results
11, 12, 18,19,26 and 28/10/20 22	Theoretical and practical classes on volleyball techniques.	Program members, physical education teacher, and community development and investment manager.	 02 sessions of theoretical classes were taught, and videos were shown. Practical classes on volleyball techniques. The children have been participating keenly, they liked this sport.

01,02,08, 16,17,22, 23, 29 and 30	Theoretical and practical classes on volleyball techniques.	Program members, physical education teacher, and community development and investment manager.	 4. 02 sessions of theoretical classes were taught, and videos were shown. 5. Practical classes on volleyball techniques. 6. The children have been participating keenly, they liked this sport. Classes concluded with a friendly league between Happy childhood and young people in action teams.
02/11/22	Excursion to Cerro la Cruz and La Simona in La India.	Social team and happy childhood members.	There was an excursion where the children walked outdoors and learned about the history of Cerro la Cruz.
07/12/22	Volleyball tournament	Happy Childhood Members, Youth in Action, Coach, and Community Development and Investment Manager.	Volleyball tournament was held among the children members of the program. The best children's team played with the youth team in action. Children and young people enjoyed the tournament and applied volleyball techniques.
13/12/22	Excursion at the end of the year.	04 parents, 39 children, 03 workers in the social area.	Guided educational visit to the environmental initiative center, zoo, playground, cathedral, and central park. Children learned about history, flora and fauna of the department as well as having fun with games and watching animals and forest.



Figure 13: Muscle warm-up exercises.

Figure 14: Friendly volleyball tournament

Figure 15: Visit to Arlen Siu Park



Figure 16: Visit to know the types of forest of the department.

APROSAIC

APROSAIC is a program that promotes and manages the economic, social, and cultural development of communities surrounding the mining project, which with the support of CONDOR GOLD-Mina La India and the collaboration of community leaders, actions are carried out that contribute to the improvement of the quality of life of citizens. Started in September 2017 and for this year its axes of work are: Health, Education, Culture And Community Leadership.

APROSAIC serves 6 communities surrounding the Mining Project, one (1) direct influence and five indirect (5). The program has a board of directors of 3 members, 20 community leaders and 15 health brigades.

Community leadership: with community leaders, the year was closed, providing them with a summary of the activities that were carried out during 2022.

Education: In partnership with directors of the MINED of Jicaral, mayors of Santa Rosa del Peñón and Jicaral, closure activities were carried out in the 5 schools served by APROSAIC in the communities of: Nance Dulce, El Bordo, Carrizal, Cristalito and Rastrojos.

Health: Training was provided to health brigades to strengthen care in Community health care home also residents participated in health fairs that were held in partnership with MINSA de Jicaral and Santa Rosa del Peñón.

Culture: The Raíces Doradas dance school continued to teach classes on Fridays to strengthen the artistic skills of the 42 students who are part of the school. School closures were also carried out for evening and morning shifts.

Condor Gold through APROSAIC continues to work hand in hand with community leaders and support the development of communities.

Project Name	Project Description	-	Individu nefited	Month	
		Total	F	М	
EDUCATION	School year end in schools served by APROSAIC in the communities of: Nance Dulce, Bordo, Rastrojos, Cristalito and Carrizal. 2 piñatas with candy were shared in each school and 2 hours of jumping for elementary students to enjoy.	219-	-	-	November
	On behalf of Condor Gold, community leaders presented gifts to top preschool and sixth graders in promotions held at 5 schools served by Aprosaic.	14	8	6	December
BLESS YOU	Health fair in Carrizal.	80	-	-	October
	Health fair in Nance Dulce.	175	-	-	October
	Health talk given by MINSA of Jicaral for the prevention, management and control of dengue at the community level.	57	34	23	October
	Attention provided in the Community health care home of the communities: Nance Dulce, Bordo, Cristalito, Carrizal and Rastrojos.	42	-	-	October
	Health Fair in the Rastrojos community.	87	-	-	October
	MINSA of Jicaral provided medical care in the community of El Cristalito.	26	-	-	November
	MINSA of Jicaral provided training in Natural Medicine and complementary therapies aimed at health brigades.	12	10	2	November
	Attention provided in the Community health care home of the communities: Nance Dulce, Bordo, Cristalito, Carrizal and Rastrojos.	37	-	-	November

	Attention provided in the Community health care home of the communities: Nance Dulce, Bordo, Cristalito, Carrizal and Rastrojos.	24	-	-	December
CULTURE	Dance classes in morning and evening shift.	42	31	11	October
	Visit parents of families of students of the School of Dance of the morning and evening shift to provide them with information about the behavior of their children and deliver regulations of the School of dance.	7	5	2	October
	Dance classes in morning and evening shift.	42	31	11	November
	Meeting with students of the morning shift to explain the agenda of presentations for the month of December.	16	11	5	November
	Recreational activity at the end of the year with students of the evening shift of the Golden Roots Dance School.	21	18	7	December
	Community tours as a year-end activity with students from the morning shift of the Golden Roots Dance School.	22	13	9	December
COMMUNITY LEADERSHIP	Meeting with community leaders of the El Carrizal community.	5	3	2	October
	Recreational and informative activity as part of the end of the year with community leaders and health brigades.	23	18	5	December
	Participation of the APROSAIC board of directors in the Annual Assembly to publicize the main activities carried out in the program during the year 2022.	3	2	1	December



Figure 17: Health Fair in the Carrizal community



Figure 18: Health talk given by MINSA de Jicaral for the prevention, management and control of dengue at the community level.

COPTRAMIN INVOLVEMENT GROUP

For this trimester continuity was given to the Cooperative Miners Program, created with the aim of maintaining a constant relationship with the members of the COOPTRAMIN Cooperative, this program is made up of a directive of 5 members of the communities: El Bordo, El Cristalito, Nance Dulce and Talpetate.

Below are the activities carried out during the quarter:

DATE	ACTIVITY	# PARTICIPANTS	RESULTS	PLACE
25/10/2022	Coordination meeting with board of directors	05 members Board of Directors and Community Development and Investment Manager.	Coordination with the Red Cross to carry out a sight day for the benefit of the 186 members of the cooperative. People who benefit from glasses must give a contribution of C\$50 for food and transportation of doctors.	Information Office
08/11/2022	Coordination meeting with board of directors	05 members Board of Directors and Community Development and Investment Manager.	Analysis was carried out on the decline in gold prices, on the susceptibility of the sector and the condition of artisanal mining in the area. An ophthalmological care campaign for cooperated miners was planned.	Information Office
15/11/22	Coordination meeting with board of directors	05 members Board of Directors and Community Development and Investment Manager.	The Red Cross reported that it could not support with eye care for the miners because the lenses expired, so it preceded to inform the board of directors and the invited miners with a house-to-house visit.	Information Office
29 and 30/11/22	Visits to cooperative miners from the Talpetate and Cristalito communities.	05 members Board of Directors and Community Development and Investment Manager.	House-to-house visits were made to close the year of the program where each miner was talked about the activities carried out in the year for their benefit.	Talpetate and Cristalito Community.
02,05 and 06/12/2022	Visit to program members in 05 communities	145 miners	Miners recalled the activities carried out during the year. carried out in the year. During the year, they expressed gratitude to the Board of Directors and the	Talpetate, Cristalito, El Bordo, La India, Nance Dulce and El Bordo.

			company and pledged to continue participating.	
15/11/22	Annual Meeting of Boards of Directors	05 members of the board of directors of Mineros Cooperados, members of other boards of directors of social programs, manager and social team.	The results and impacts generated by the program in 2022 were presented. There was a coexistence between the company and leaders of boards of directors.	Alpha 6.

Photographic summary:



Figure 19: Visit to cooperative miner of the Talpetate community.

Figure 20: Visit to miners of El Cristalito.

Figure 21: Presentation of 2022 results at the annual meeting of leaders.

INDEPENDENT ARTISANAL MINERS INVOLVEMENT GROUP

Work continues alongside independent miners who have the benefit of exploiting ore artisanally on the property of the company, known as La Mestiza and La India. This is permitted as long as they comply with the regulations and provisions that the company, through its artisanal mining

equipment, enforces in this property. In both properties 24 groups work who benefit from greater income for their families since they do not pay any percentage for extraction.

B. IDENTIFICATION OF VULNERABLE FAMILIES

1. Senior Citizens Program.

The Older Adults program is the first program in the municipality of Santa Rosa del Peñón and with the support of the Minero project, activities have been carried out that contribute to the mental, psychological and physical health of older adults in Santa Cruz de la India.

For the months of October, November and December the board of directors has carried out activities focused on 2 main axes: mental, psychological and physical health and self-sustaining projects.

Next, activities to be carried out in the fourth quarter.

Project Name	Description of activities		enefici	Month	
		Total	F	M	-
Self-sustainable projects	Fumigation in medicinal garden for pest control. It is done 1 times a week. Organic fungicide is applied.	1		1	October, November and December
	Permanent review of medicines developed to maintain their quality.	4		4	October, November and December
	Sale of natural medicines in the community of El Carrizal.	1		1	October, November and December
	Cleaning outside and inside the medicinal garden area. Presentation and care of the area.	4		4	October, November and December
	Daily attention in medicinal garden by those responsible for the project with the aim of offering their products to the general public.	63	24	39	October, November and December
	Elaboration of 268 piñatas by members of the Santa Cruz de la India Piñatas and Varieties program. Designs according to season.	8	8		October, November and December
	Update of sale of plants and products in medicinal garden. The sale of plants was achieved; 19 medicinal and 5 ornamental. Medications (14 licemiel, 6 Antiparasitic sachets, 3 anxiolytic, 5 chalk carton, 7 alidol, 3 anxiolytic, 2 renal already, 2 liver regulator, 6 lipid regulator.	4		4	October, November and December
	Sale in local area of ? 254 piñatas.	8	8		October, November and December
	Members of the medicinal garden receive a visit from a representative of the Condor Board of Directors.	4		4	13/10/2022

	Inventory survey for the control of stocks of plants and their different species.	4		4	October, November and December
	Members of the medicinal garden participated in 2 meetings with specialists in natural medicine for the study, uses and properties of medicinal plants existing in the Garden.	4		4	October
	The first discussion on natural medicine was held, with the presentation about the benefits and properties of the use of natural medicine with representatives of MINSA from the municipalities of Santa Rosa del Peñón and El Jicaral, assistance of brigadistas from the different communities surrounding the project, pharmacy owners and residents of the community.	27	18	9	November
Bless you	The senior board of directors conducted visits to 4 sick older adults in the community. Gratitude from the family and adult visited.	10	2	8	6/10/2022
	The senior board of directors conducted visits to 3 sick older adults in the community. Gratitude from the family and adult visited.	6	2	4	17/10/2022
	The senior board of directors conducted visits to 4 sick older adults in the community. Gratitude from the family and adult visited.	10	2	8	6/10/2022
	Health talk about healthy eating given by MINSA Mina La India.	18	11	7	18/11/2022
	The senior board of directors conducted visits to 3 sick older adults in the community. Gratitude from the family and adult visited.	6	1	2	30/11/2022
Efforts	Board of directors manages with the mayor of Santa Rosa del Peñón to request support with the purchase of 8 canes for older adults who have problems in their joints.	6	2	4	25/10/2022
	Board of Directors delivers 8 canes to older adults for management before the mayor of Santa Rosa del Peñón.	8	5	3	11/11/2022
Recreation	The celebration of the elderly was held with the participation of 60 members of the program sharing among the attendees games, dynamics, contests and refrigeration. Signs of affection and gratitude from the attendees.	60	39	21	13/10/2022
Other activities	2 older adults participated in a walk with the aim of promoting the care of the environment carried out in the community of Mina La India.	2		2	18/11/2022
	Closing of the year with a board of directors of older adults with the aim of sharing the activities carried out during the year.	6	2	4	15/12/2022





Figure 22: Talk with specialist in natural medicine.

Figure 23: Celebration of the day of the elderly.





Figure 24: Elaboration of piñatas by those responsible for the project.

Figure 25: Maintenance in the Medicinal Garden.

Figure 26: 1st conversation in natural medicine

C. TATIANA AND AMERICA PROJECT

In January 2020, the relationship began in the communities of El Tanque, Talpetate, El Capulín and Quebrachal, communities that are of indirect incidence of the secondary projects America and Tatiana, complements to the main project La India.

For this year 2022 the axes of work are: Community leadership, Education, Health and community relations.

In the 4 communities the total population is 115 families and 434 inhabitants.

During the quarter, relations were maintained with families in the communities through house-to-house visits.

Photo summary

Project Name	Project Description	-	Total, Individuals Benefited			
		Total	F	M		
RELATIONSHIP	Visits to75 homes in the community El Tanque and Talpetate.	75	-	-	October	
	Donation of wooden tables for the Preschoolers of the schools of El Tanque and Talpetate.	12	8	4	October	
	Visit to families from the community of El Quebrachal.	16	-	-	November	
BLESS YOU	Health care provided by Minsa de Santa Rosa del Peñón.	110	65	45	October	
	Promote hand washing and elimination of mosquito breeding sites.	75	-	-	October	
EDUCATION	School closure at the El Tanque and Talpetate Community School.	117	70	47	November	
	Community leaders deliver gifts to top preschool and sixth graders during promotions.	4	3	1	December	
COMMUNITY LEADERSHIP	Cleaning on the access road to El Tanque and placement of fence in the playground.	16		16	October	
	Cleaning, planting of ornamental plants and fencing in the playground of El Tanque.	30	21	9	November	
	Sale of raffle of a basic basket to collect funds for the patron saint festivities in December, in El Tanque.	9	6	3	November	
	Raffle of a basic basket to raise funds for the patron saint festivities of the El Tanque	-	-	-	December	



Figure 27: School closure at El Tanque Community School.



Figure 28: Cleaning, planting plants and fencing in the playground of the El Tanque community.

D. ALLIANCES

Condor Gold – Mina la India, since the beginning of 2022, has been creating a platform backed by allied organizations committed to the welfare and social development for the population of the communities surrounding the Mining Project.

During the last quarter of the year, we worked in partnership with MEFCCA, MINSA, MINED and mayors of Santa Rosa del Peñón and Jicaral for the development of workshops and activities with families from the communities of Santa Cruz de la India and communities surrounding the mining project.

The year ended maintaining good relations with institutions and implementing the new model of social management: Shared Responsibility.

Project Name	Project Description	-	Individ enefited	Month	
		Total	F	М	
Agua Fresca and America and Tatiana	Meeting with the director of the MINSA of Santa Rosa del Peñón to manage medical care for Agua Fría, El Taque and Talpetate. Managing to agree on medical attention for November 3 and 15.	2	2		October
Independent miners	Representatives of central MEFCCA Managua and León meet with community leaders and artisanal miners to propose and explain goldsmithing courses.	15	8	7	October
Condor Gold Partners	Collaborators from the environmental area of Condor Gold participate in 4 virtual meetings of the Diploma in "Technologies to improve Agricultural Production and Productivity".	9		9	October
Cooperative miners	Meeting with president of the Red Cross León branch, to manage a sight day aimed at cooperative miners.	2	1	1	October
Condor Gold Partners	Collaborators from the environmental area of Condor Gold participate in 4 virtual meetings of the Diploma in "Technologies to improve Agricultural Production and Productivity".	9		9	November
Water is life	MEFCCA de León and Santa Rosa del Peñón, visited 11 vertical gardens located in Santa Cruz de la India, to provide recommendations for improvement.	11	11		November
Condor Gold Partners	Collaborators from the environmental area of Condor Gold participate in 4 virtual meetings of the Diploma in "Technologies to improve Agricultural Production and Productivity".	9		9	December



Figure 30: Diploma in "Technologies to improve Agricultural Production and Productivity".



Figure 29: MEFCCA meets with artisanal leaders and miners to present goldsmithing course.



Figure 31:Meeting with president of the Red Cross León branch.

E. INFORMATION OFFICE

The Mining Project, with the aim of maintaining relations with the population, has at its disposal the Information Office, with the aim of providing information about the progress of the project and attention to concerns, complaints and claims of communities surrounding the Project.

This space is also used to hold meetings and activities with members of the boards of directors of the different programs, meetings, workshops and training and is the point of distribution of water through the Agua Fresca program.

In addition to the issues already addressed by the information office, from the first quarter of 2022 we will begin to work on four axes to achieve the objective of the new strategy:

- o Information Office.
- Mining Education.
- o Recreation with education.
- o Workshops.

Here is the detail of visits of the fourth quarter 2022:

TOTAL VISITS TO THE INFORMATION OFFICE						
Program	October	November	December	Total		
Artisanal Mining	4	6	18	28		
Water Program	33	17	12	62		
Request for support	3	7	1	11		
Job Application	1	0	3	4		
Senior Program	10	24	7	41		
Meeting with leaders	41	0	21	62		
Business Program	11	5	5	21		
APROSAIC	0	0	0	0		
Youth in Action	0	15	0	15		
Engagement Activity	10	8	1	19		
Cooperative miners	9	19	0	28		
Other	0	0	1	1		
Happy Childhood Program	0	0	0	0		
TOTAL	122	101	69	292		

Detail of visits, according to origin of visitor:

N°	Origin	October	November	December	Total
1	Mina la India	74	72	36	182
2	Agua Fría	9	5	2	16
3	San Isidro	0	1	0	1
4	El Tanque	1	0	3	4
5	El Cristalito	7	5	4	16
6	El Bordo	10	4	14	28
7	Talpetate	3	4	1	8
8	Santa Rosa del Peñón	0	2	0	2
9	Soledad de la Cruz	1	0	1	2
10	El Carrizal	1	0	3	4
11	Los Rastrojos	2	0	5	7
12	Managua	5	1	0	6
13	Nance Dulce	6	4	4	14
14	León	3	0	3	6
15	Wistón Castillo	0	1	0	1
16	Monte Grande	0	2	0	2
17	Malpaisillo	0	0	1	1
	TOTAL	122	101	77	300

If we calculate these visits by origin, we obtain the following:

N°	ORIGIN	%
1	Mina la India	61%
2	Agua Fría	5%
3	San Isidro	0%
4	El Tanque	1%
5	El Cristalito	5%
6	El Bordo	9%
7	Talpetate	3%
8	Santa Rosa del Peñón	1%
9	Soledad de la Cruz	1%
10	El Carrizal	1%
11	Los Rastrojos	2%
12	Managua	2%
13	Nance Dulce	5%
14	León	2%
15	Wistón Castillo	0%
16	Monte Grande	1%
17	Malpaisillo	0%
'	TOTAL	100%

Noting that the community with the greatest presence at the information office is Mina La India with 61% of the total, followed by the community of El Bordo that represents 9%. In third place the community of Agua Fría and Nance Dulce both with 5%.

VI. CAPACITY BUILDING

COMUNITY TRAINING PROGRAM IV TRIMESTRE 2022

DESCRIPTION WORKERS QUANTITY OBJECTIVE						
SCHOLARSHIP AND COURSES						
English courses 2 English courses						

GENDER	FEMALE	MALE	TOTAL
Industrial mechanics	0	15	15
Industrial electricity	1	11	12
Electromechanical	0	5	5
Customs Management	1	0	1
Accounting	2	0	2
Banking and finances	5	1	6
Topography	2	12	14
Computing	3	3	6
Total	14	47	61

COMMU NITIES	Indust rial Mecha nics	Indust rial Electri city	Electromec hanical	Customs Manage ment	Accou nting	Banki ng And Finan ces	Topogr aphy	Compu
La India	4	5	1	1	1	2	3	0
Agua Fría	1	1	3	0	0	1	2	1
Nance Dulce	3	0	1	0	0	1	1	1
El Bordo	2	0	0	0	1	2	0	0
El Carrizal	0	0	0	0	0	0	0	0
Los Rastrojos	2	2	0	0	0	0	0	3
El Tanque	0	0	0	0	0	0	0	0
Talpetate	0	0	0	0	0	0	0	0
Andrés Reyes	0	0	0	0	0	0	0	0
El Cristalito	3	4	0	0	0	0	6	1
Las Pilas	0	0	0	0	0	0	1	0
El Cacao	0	0	0	0	0	0	1	0
Total	15	12	5	1	2	6	14	6